Pneumatics

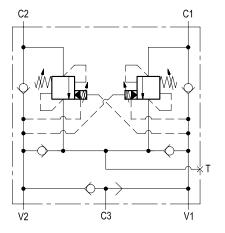
Service



RE 18308-82/04.10 1/2 Replaces: RE 00171/02.07

Motion control, dual setting, with brake release port

VAA-B-SICN-PDRM-VF-150



05.71.47 - X - 04 - Z

Description

It provides static and dynamic motion control by regulating flow and pressure IN and OUT of the hydraulic motor at ports C1 and C2. When installed close to the motor, it can stop runaway in case of hose failure. The check sections allow free flow into the motor and prevent reverse movement; the pilot assisted relief valves control the movement when pilot pressure is applied. The relief valves operate with 2-levels pressure setting, both adjustable: higher setting when flow is delivered to the motor, and lower setting when flow is discharged by the motor during stopping. A system of check valves allows cross line relief and an optional make-up port (T) allows to compensate for any volume change. Through port C3, a shuttle valve directs either V1 or V2 pressure to the spring actuated brake for brake releasing.

Technical data

Hydraulic

Operating pressure	bar (psi)	up to 210 (3000)	
Max. flow I/min (gpm)		120 (32)	

Relief setting: at least 1.3 times the highest expected load. The lower pressure setting (see table "SPRINGS") refers to flow from "C1" to "C2" (or "C2" to "C1"), and is adjustable through register "A" (see the drawing).

General

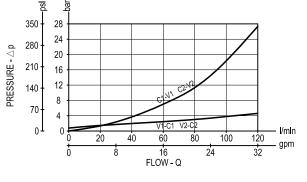
Other technical data

Manifold material		Aluminium			
Note: aluminium bodies are often strong enough for operating pressures exceeding 210 bar (3000 psi), depending from the fatigue life expected in the specific application. If in doubt, consult our Service Network.					
Weight	kg (lbs)	5.7 (12.6)			
Fluid temperature range	°C (°F)	between -30 (-22) and +100 (212)			

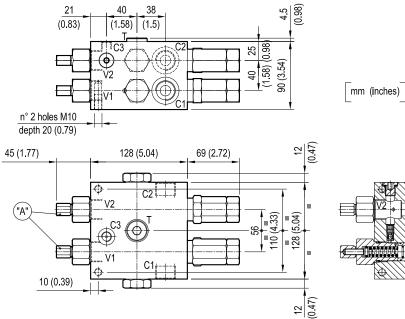
see data sheet RE 18350-50

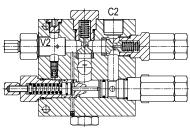
Note: for applications outside these parameters, please consult us.

Performance

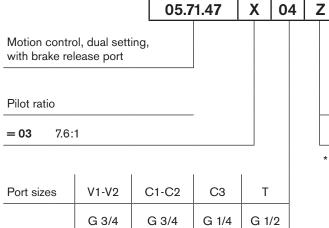


Dimensions





Ordering code



	SPRINGS			
	Adj. pressure	Pres. increase	Std. setting	
	range	bar/turn	Q=5 (I/min.)	
	bar (psi)	(psi/turn)	bar (psi)	
= 35	100-350	105	300 (4350)	
	(1450-5000)	(1523)	120* (1740*)	

* Lower pressure setting.

Туре	Material number	Туре	Material number
05714703043500A	R930002527		

Bosch Rexroth Oil Control S.p.A. Via Leonardo da Vinci 5 P.O. Box no. 5 41015 Nonantola – Modena, Italy Tel. +39 059 887 611 Fax +39 059 547 848 motion-control-valves@oilcontrol.com www.boschrexroth.com $\ensuremath{\mathbb{C}}$ This document, as well as the data, specifications and other information set forth in it, are the exclusive property of Bosch Rexroth Oil Control S.p.a.. It may not be reproduced or given to third parties without its consent.

The data specified above only serve to describe the product. No statements concerning a certain condition or suitability for a certain application can be derived from our information. The information given does not release the user from the obligation of own judgment and verification. It must be remembered that our products are subject to a natural process of wear and aging.

Subject to change.