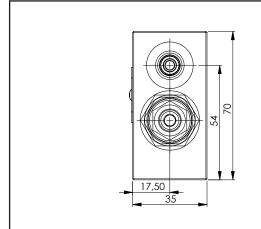
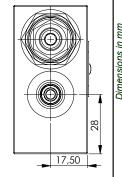


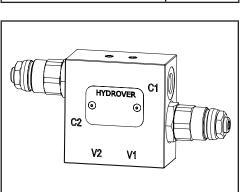
Inline valve dual counterbalance / 1/4" G / 25 lpm H17037

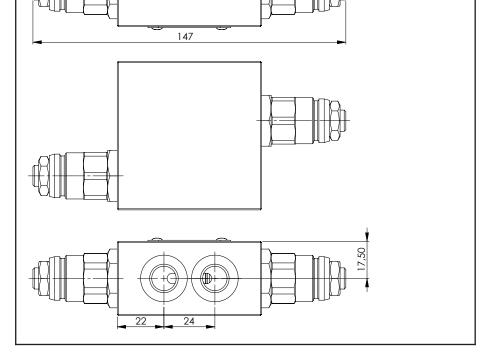


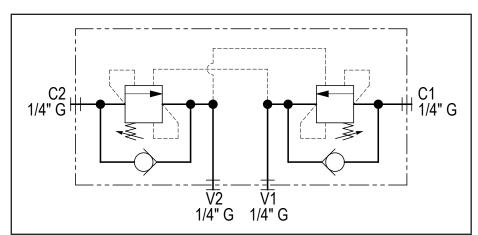
1	C2 ©	OVER ©	1
	V2	V1	
	68		
	68	3	-



Technical data				
Max. pressure	250 bar			
Max. flow	25 lpm *			
Pilot ratio	4:1			
Weight	0,8 Kg			
Manifold material	Aluminium			
C1 / C2 / V1 / V2 ports	1/4" G			





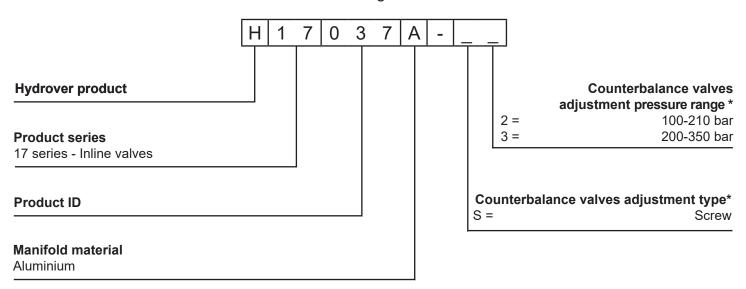


N°	Description	Q.ty	Ì
1	Bosch Rexroth counterbalance valve VBSN-08AA *	2	

^{*} for complete technical information, click on the blue link or go to the components section at the end of the catalogue



Ordering code



^{*} Omit if not required. To order the product without the counterbalance cartridge valves, omit the pressure range and the adjustment type options: H17037A.

The manifold will still be provided with the corrisponding cavities.