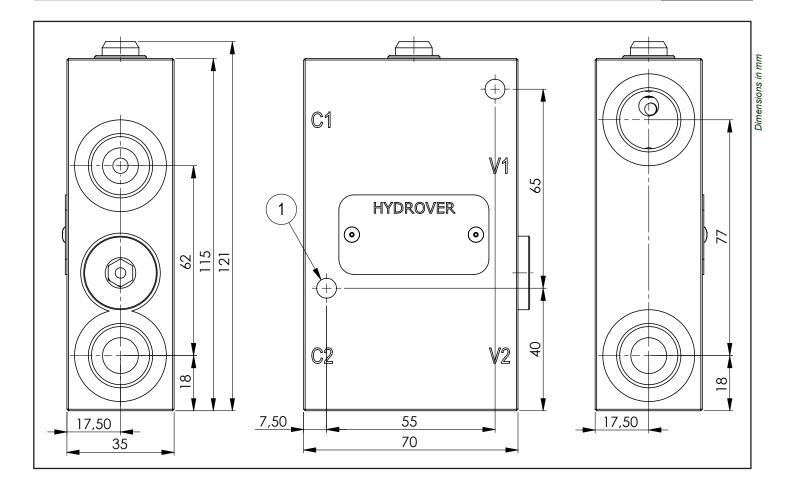
Inline permanent or switchable regenerative control valve 1/2" G H17095

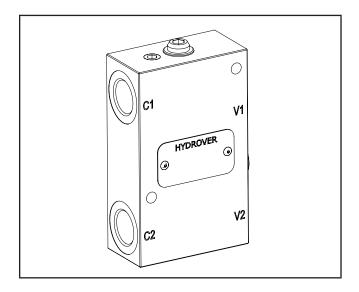


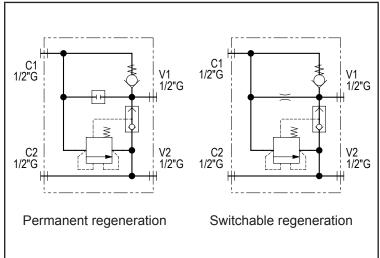


Technical data		
Max. pressure	250 bar	
Max. flow pump	30 lpm	
Max. flow regenerated oil	About 90 lpm	
Weight	0,9 Kg	
Manifold material	Aluminium	
C1 / C2 / V1 / V2 ports	1/2" G	

HYDROVER

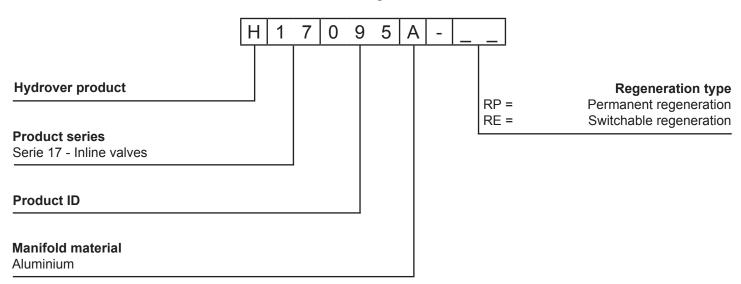
N°	Description	Q.ty
1	Ø 6,5 through hole for mounting	2







Ordering code



Note:

The regenerative system increases the speed but reduces the strength of the cylinder, since the oil pressure is only exerted on the rod section.

With the permanent regeneration, if the strength is insufficient, the movement will stop. With the switchable regeneration the orifice leakage will allow the piston rod chamber to relieve the pressure and then the oil pressure will be exercised on the full section of the cylinder.

Before opting for the switchable regeneration, it is recommended to check whether this increase in strength can be sustained by the machine facilities.

