

Solenoid operated valves pilot operated poppet type 2-way normally closed Common cavity, Size 08

VEI-16-08A-NC

OD.15 - X - 18 - Y - Z

RE 18323-25Edition: 06.2019
Replaces: 04.2018



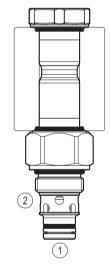
New VEI-16 family incorporates a new solenoid concept providing excellent performance and enables cartridges to work in severe environment. Cartridges also incorporates advanced design of hydraulic parts providing excellent hydraulic performance.

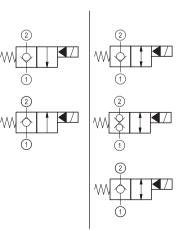
Technical data

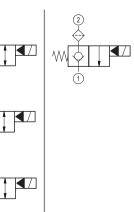
General		
Weight		0.15 kg (0.33 lbs)
Installation orientation		Unrestricted
Storage ambient temperature range		-40 to 100 °C (-40 to 212 °F)
Operating ambient temperature range		-30 to 90 °C (-22 to 194 °F)
Hydraulic		
Max. operating pressure		350 bar (5000 psi)
Flow range		0.5 - 40 l/min (0.1 - 11 gpm)
Fatigue cycle life		2 million cycles at 350 bar
Max. internal leakage:		150000 cycles at 420 bar 5 drops/min. for X= 01,05,07
iviax. iiiterriai leakage:		20 drops/min. for X= 31,03,09
Switching time		Opening ≤ 50 ms
		Closing ≤ 100 ms
Fluid temperature range		-20 to 80 °C (-4 to 176 °F)
Fluids: Mineral-based or	synthetics wi	th lubricating properties at
viscosities of 20 to 380 r	nm²/s (cSt)	
Installation torque		39 - 51 Nm (29 - 38 ft-lbs)
Recommended degree		Nominal value max. 10 µm
of fluid contamination		(NAS 8) ISO 4406 19/17/14
MTTFd		150 years see RE 18350-51
Cavity		CA-08A-2N see 18325-70
Seal kit for X=01,05,07	code	RG08A2010520100
Seal kit for X=31,03,09	material no.	R901101437 RG08A2010530100
	material no.	R901101544
Seal kit coil and standard	code	RG02Z0010000100
cap	material no.	R930067869 RG03Z0010000100
Seal kit coil and protective cap only for Y=D	code material no.	R930067870
Other technical data	material no.	See data sheet 18350-50
Electrical		
Type of voltage		DC voltage
Coil type		D36
		See data sheet 18325-90
Supply voltage		
Voltage tolerance against ambient temperature		See characteristic curve
Power consumption		20 W
Type of protection		See data sheet 18325-90



PATENT PENDING

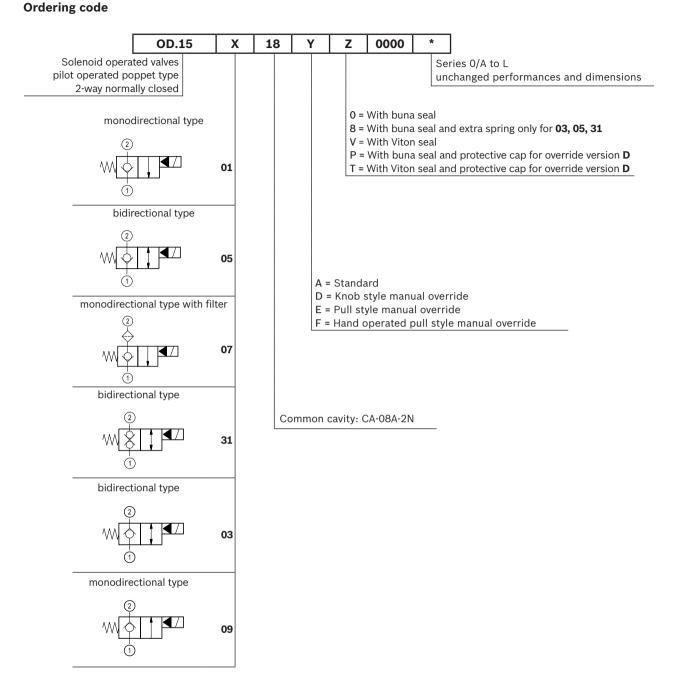






Note: Coils must be ordered separately

2



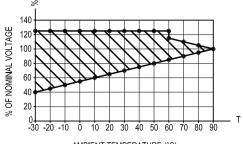
Preferred types

Туре	Material number
OD150118A000000	R930058697
OD150118D000000	R930059941
OD150518A000000	R930058427
OD150518D000000	R930058344
OD150518DP00000	R930059757
OD150718A000000	R930058338
OD150718D000000	R930058336
OD150718DP00000	R930058529
OD150118E000000	R930060958
OD150518E000000	R930060966
OD150718E000000	R930060973
OD153118A000000	R930058334

Туре	Material number
OD153118D000000	R930058898
OD153118E000000	R930065030
OD150518A800000	R930063229
OD150318A000000	R930062828
OD150918A000000	R930064361
OD153118DP00000	R930066685
OD150518D800000	R930063959
OD150318D000000	R930065238
OD150918D000000	R930066189
OD150318A800000	R930065856
OD150518A800000	R930063229
OD153118A800000	R930066547

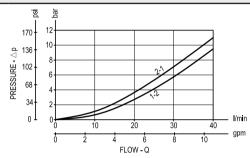
Characteristic curves

All Versions - Admissible supply voltage Vs. Ambient temperature at 100% duty cycle

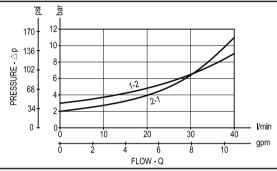


AMBIENT TEMPERATURE (°C)

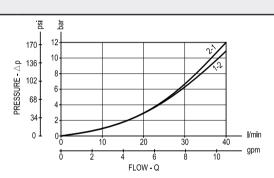
Versions 01, 05, 07



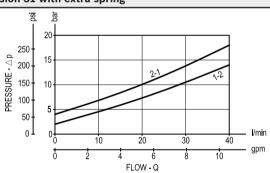
Version 05 with extra spring



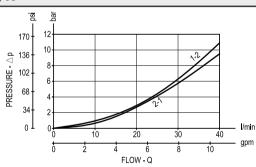
Version 31



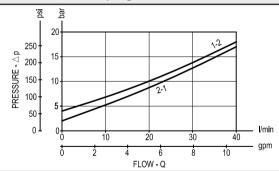
Version 31 with extra spring



Versions 03, 09



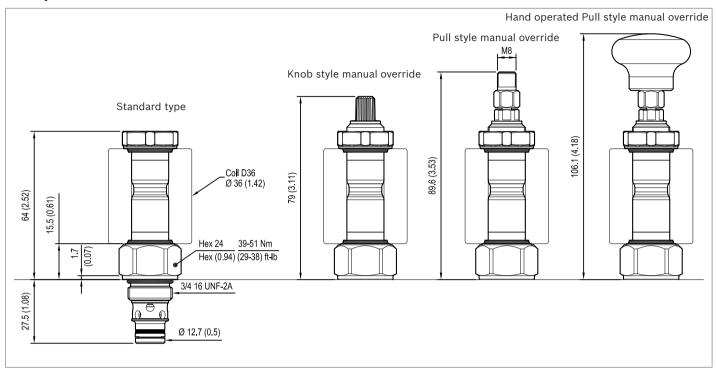
Version 03 with extra spring

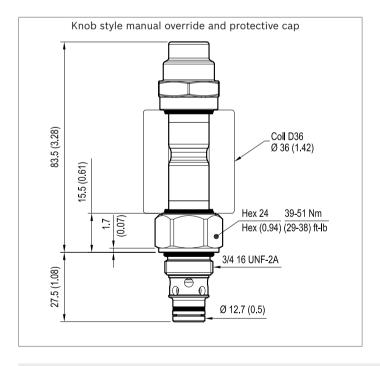


Dimensions

4

Solenoid operated valves, poppet 2-way normally closed





Bosch Rexroth Oil Control S.p.A.

Via Leonardo da Vinci 5 P.O. Box no. 5 41015 Nonantola - Modena, Italy

Tel. +39 059 887 611 Fax +39 059 547 848

compact-hydraulics-cv@boschrexroth.com www.boschrexroth.com/compacthydraulics

© This document, as well as the data, specifications and other information set forth in it, are the exclusive property of Bosch Rexroth Oil Control S.p.a.. It may not be reproduced or given to third parties without its consent. The data specified above only serve to describe the product. No statements concerning a certain condition or suitability for a certain application can be derived from our information. The information given does not release the user from the obligation of own judgment and verification. It must be remembered that our products are subject to a natural process of wear and aging. Subject to change.