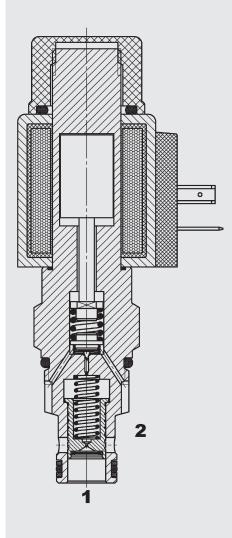


Up to 350 bar

### **FUNCTION**



The PDB10P is a pilot-operated, spool type proportional pressure relief valve. If pressure at port 1 exceeds the setting defined by the electrical signal, the pilot poppet opens and oil flows from behind the main spool to tank port 2. The resulting pressure differential causes the main spool to lift against the return spring and allows flow from port 1 to port 2. As a function of the electrical signal, the relief pressure at port 1 can be changed steplessly. **Proportional Pressure Relief Valve Spool Type, Pilot-Operated SAE-10 Cartridge – 350 bar** PDB10P-01

UNF

# FEATURES

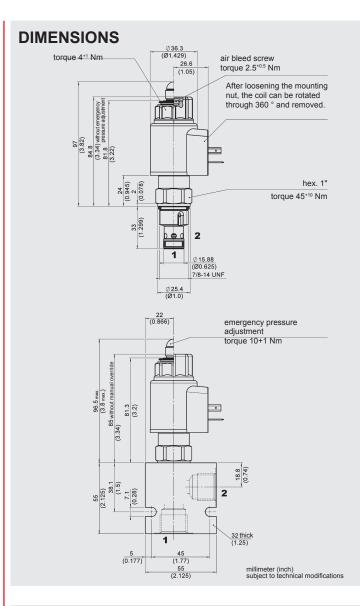
- External surfaces zinc-plated and corrosion-proof
- Excellent stability throughout the entire flow range
- Excellent dynamic performance
- Hardened and ground internal valve components to ensure minimal wear and extended service life
- Coil seals protect the solenoid system
- Low pressure drop due to CFD optimized flow path
- Screen protected metering orifice enhances safety
- Hydrodynamic damping available as an option

# SPECIFICATIONS

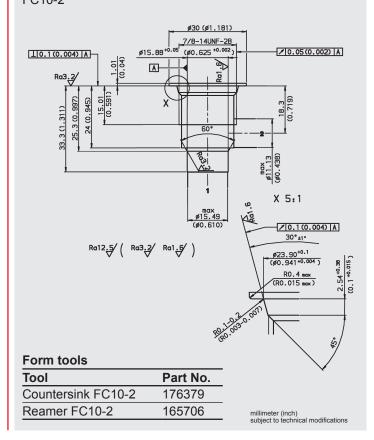
Operating pressure:	max. 350 bar		
Nominal flow:	max. 120 l/min		
Operating pressure ranges:	up to 60 bar		
	up to 230 bar up to 350 bar		
Internal leakage:	< 0.5 l/min at 350 bar		
Media operating temperature range:	min20 °C to max. +100 °C		
Ambient temperature range:	min20 °C to max. +60 °C		
Operating fluid:	Hydraulic oil to DIN 51524 Part 1 and 2		
Viscosity range:	min. 7.4 mm <sup>2</sup> /s to max. 420 mm <sup>2</sup> /s		
Filtration:	Class 18/16/13 to class 19/17/14 to ISO 4406		
	or cleaner		
MTTF <sub>d</sub> :	150 years (see "Conditions and instructions for valves" in brochure 5.300)		
Installation:	No orientation re	strictions	
Materials:	Valve body:	free-cutting steel	
	Spool:	hardened and ground steel	
	Seals:	NBR (standard) FKM (optional, media temperature range -20 °C to +120 °C)	
	Back-up rings:	PTFE	
	Coil:	steel / polyamide	
Cavity	FC10-2		
Weight:	Valve complete	0.49 kg	
	Coil only	0.23 kg	
Electronic data:			
Control currents:	1050 mA, 8.8 Ohm (24 Volt) 2100 mA, 2.2 Ohm (12 Volt)		
Dither frequency:	approx. 160 Hz - 250 Hz		
Response time:	Energized: approx. 50 ms De-energized: approx. 30 ms		
Hysteresis with dither:	2 - 4% of I <sub>nom</sub>		
Repeatability:	≤ 1.5 % of I <sub>nom</sub>		
Reversal error:	$\leq$ 2 % of I <sub>nom</sub>		
Response sensitivity:	$\leq$ 1 % of I <sub>nom</sub>		
Coil type:	Coil40-1836		
The PDR08 can also be supplied with an emergen This allows a manual pressure adjustment of the va adjustment should be used only in the case of elec additive to the electrical setting and the system cou	alve if the electrical s trical failure since th	signal is interrupted. This e manual setting would be	

E 5.991.1/09.13

526 **HYDAC** 



### CAVITY FC10-2



## MODEL CODE PDB10P-01 M - C - N - 330 - 24 PG - 8.8 Basic model \_\_\_\_\_\_ Proportional pressure relief valve, UNF Manual override No details = without manual override M = manual override Body and ports\* -C = cartridge only SB4 = G1/2 ports, steel body AB4 = G1/2 ports, aluminium body Seals -= NBR (standard) = FKM Ň Setting pressure range 87 = up to 60 bar (870 PSI) 330 = up to 230 bar (3300 PSI) 500 = up to 350 bar (5000 PSI) Coil voltage 12 = 12 V DC (2.2 Ohm) 24 = 24 V DC (8.8 Ohm) Coil connectors (type 40-1836) DC: PG = DIN connector to EN175301-803 PT = AMP Junior Timer, 2-pole, radial PL = 2 flying leads, 457 mm long; 0.75 mm<sup>2</sup> PN = Deutsch connector, 2-pole, axial, DT04-22P-EF 04 Other connectors on request Coil resistance = 2.2 Ohm (12 V) = 8.8 Ohm (24 V) 22 8.8

#### Standard models

Model code	Part No.
PDB10P-01-C-N-87-12PG-2.2	3122867
PDB10P-01-C-N-330-12PG-2.2	3122958
PDB10P-01-C-N-500-12PG-2.2	3122959
PDB10P-01-C-N-87-24PG-8.8	3122964
PDB10P-01-C-N-330-24PG-8.8	3122965
PDB10P-01-C-N-500-24PG-8.8	3122966
Other models on request	

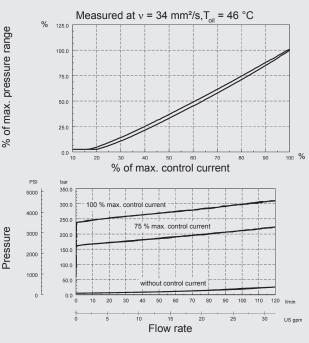
#### \*Standard in-line bodies

Code	Part No.	Material	Ports	Pressure
FH102-SB4	3037594	Steel, zinc-plated	G1/2	420 bar
FH102-AB4	3037777	Aluminium, anodized	G1/2	210 bar
For other line b	odies, see broc	hure no. E 5.252.		

#### Seal kits

Code	Material	Part No.
FS102-N SEAL KIT	NBR	3033872
FS102-V SEAL KIT	FKM	3051757

### PERFORMANCE



### NOTE

The information in this brochure relates to the operating conditions and applications described. For applications or operating conditions not described, please contact the relevant technical department. Subject to technical modifications.

#### HYDAC Fluidtechnik GmbH Justus-von-Liebig-Str. D-66280 Sulzbach/Saar Tel: 0 68 97 /509-01 Fax: 0 68 97 /509-598 E-Mail: flutec@hydac.com

**HYDAC** | 527