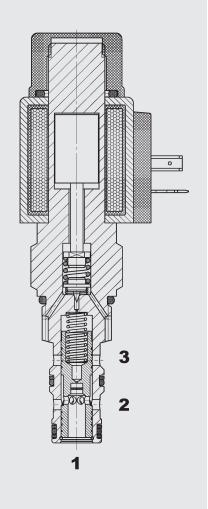
# DAO INTERNATIONAL

Up to 100 I/min Up to 350 bar

## **3-Way Proportional Pressure Reducing Valve** Spool Type, Pilot-Operated SAE-10 Cartridge – 350 bar

PDR10P-01

## **FUNCTION**



The proportional pressure reducing valve PDR10P is a pilot-operated, 3-way spool-type valve. Its function is to maintain a constant pressure at consumer port 1. As a function of the electrical control signal the regulated pressure can be changed steplessly irrespective of the pump pressure. If the pressure at port 1 rises above the setting, the pilot stage opens and oil flows from behind the main spool to tank port 3 to maintain the set pressure. Any pressure at tank port 3 is additive to the pre-set control pressure!

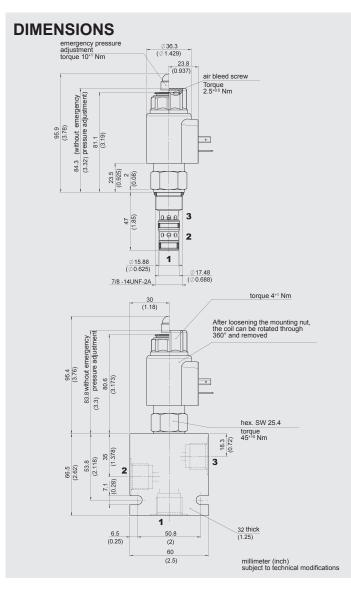
#### **FEATURES**

- External surfaces zinc-plated and corrosion-proof
- Hardened and ground internal valve components to ensure minimal wear and extended service life
- Coil seals protect the solenoid system
- Excellent stability throughout the entire flow range
- Excellent dynamic performance
- Screen-protected metering orifice enhances safety


#### **SPECIFICATIONS**

Operating pressure:	max. 350 bar
Nominal flow:	max. 100 l/min
Setting pressure range:	up to 60 bar up to 180 bar up to 230 bar up to 350 bar
Internal leakage:	< 0.5 I/min at 350 bar
Media operating temperature range:	min20 °C to max. +100 °C
Ambient temperature range:	min20 °C to max. +60 °C
Operating fluid:	Hydraulic oil to DIN 51524 Part 1 and 2
Viscosity range:	min. 7.4 mm²/s to max. 420 mm²/s
Filtration:	Class 18/16/13 to class 19/17/14 to ISO 4406 or cleaner
MTTF <sub>d</sub> :	150 years (see "Conditions and instructions for valves" in brochure 5.300)
Installation:	No orientation restrictions
Materials:	Valve body: free-cutting steel
	Spool: hardened and ground steel
	Seals: NBR (standard) FKM (optional, media temperature range -20 °C to +120 °C)
	Back-up rings: PTFE
	Coil: steel / polyamide
Cavity:	FC10-3
Weight:	Valve complete 0.49 kg
	Coil only 0.23 kg
Electronic data:	
Control current range:	1050 mA, 8.8 Ohm (24 Volt) 2100 mA, 2.2 Ohm (12 Volt)
Dither frequency:	approx. 160 Hz - 250 Hz
Response time:	Energized: approx. 50 ms De-energized: approx. 30 ms
Hysteresis with dither:	2 - 4% of I <sub>nom</sub>
Repeatability:	≤ 1.5 % of I <sub>nom</sub>
Reversal error:	≤ 2 % of I <sub>nom</sub>
Response sensitivity:	≤ 1 % of I <sub>nom</sub>
Coil type:	Coil40-1836
	n emergency pressure adjustment (version -01M).

This allows a manual pressure adjustment of the valve if the electrical signal is interrupted. This adjustment should be used only in the case of electrical failure since the manual setting would be additive to the electrical setting and the system could be damaged when power is restored.



## **CAVITY:** FC10-3 Ø30 (Ø1,181) 7/8-14UNF-2B ◎ Ø 0,05 (0,002) A (Ø0,688 \_\_\_\_\_0,1 (0,004) A Ra /Ra 3.2 17,78 15,01 60° 47,6 min. (1,875 min.) 39,6 (1,56) 31,75 min (1,25 min) 60° Ø 15 -1 (Ø 0,591-0,04) / 0,05 (0,002) A Ø 15,88 / 0,1 (0,004) A 30° ±1° Ø23,9 +0,1 (Ø0,941 +0,004) X 5:1 R0,4 max. (R0,015 max.) Ra 12,5 ( Ra 3,2 Ra 1,6 R0,1-0,2 (R0,003-0,007) Form tools Tool Part No. 176282 Countersink FC10-3 Reamer FC10-3 176283 millimeter (inch) subject to technical modifications



#### Standard models

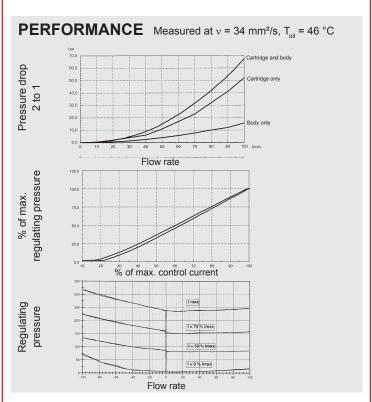
Model code	Part No.
PDR10P-01-C-N-87-12PG-2.2	3124431
PDR10P-01-C-N-260-12PG-2.2	3124432
PDR10P-01-C-N-330-12PG-2.2	3124433
PDR10P-01-C-N-330-12PG-2.2	3124433
PDR10P-01-C-N-500-12PG-2.2	3124434
Other models on request	

#### \*Standard in-line bodies

Code	Part No.	Material	Ports	Pressure
FH103-SB4	3037697	Steel, zinc-plated	G1/2	420 bar
FH103-AB4	3038092	Aluminium, anodized	G1/2	210 bar

#### Seal kits

Code	Material	Part No.		
FS103-N SEAL KIT	NBR	3071274		
FS103-V SEAL KIT	FKM	3049443		



## NOTE

The information in this brochure relates to the operating conditions and applications described. For applications or operating conditions not described, please contact the relevant technical department.
Subject to technical modifications.

**HYDAC Fluidtechnik GmbH** Justus-von-Liebig-Str. D-66280 Sulzbach/Saar Tel: 0 68 97 /509-01 Fax: 0 68 97 /509-598 E-Mail: flutec@hydac.com