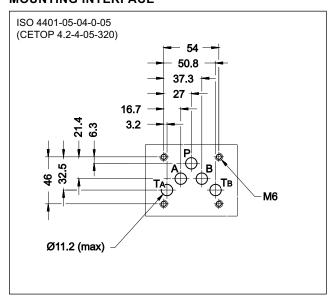




MOUNTING INTERFACE



CONFIGURATIONS (see hydraulic symbols table)

- Z4M*-I: pressure reduction on line P drainage connected to line T_B.
- Z4M*-A: pressure reduction on line A and full pressure on line B.
- Z4M*-B: pressure reduction on line B and full pressure on line A.

PERFORMANCES (measured with mineral oil of viscosity 36cSt at 50°C)

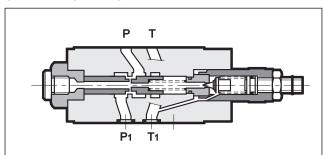
Maximum operating pressure	bar	320
Maximum flow rate in the controlled line P Maximum flow rate in the free lines Drainage flow rate	l/min	80 100 ≤ 0,07
Ambient temperature range	°C	-20 / +60
Fluid temperature range	°C	-20 / +80
Fluid viscosity range	cSt	10 ÷ 400
Fluid contamination degree	According to ISO 4406:1999 class 20/18/15	
Recommended viscosity	cSt	25
Mass	kg	2,7

PILOT OPERATED PRESSURE REDUCING VALVE SERIES 50

MODULAR VERSION ISO 4401-05

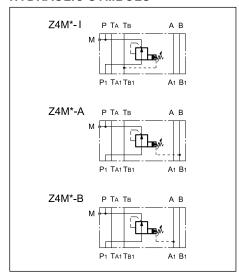
p max 320 barQ max (see table of performances)

OPERATING PRINCIPLE



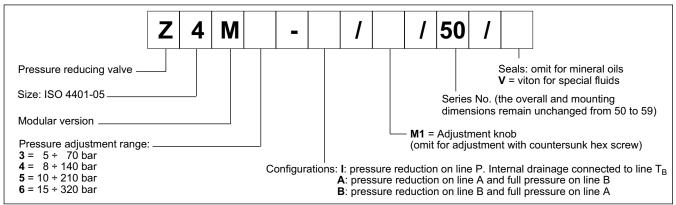
- The Z4M valve is a pilot operated pressure reducing valve shaped as modular version with mounting surface according to ISO 4401 standards.
- It is used to reduce pressure on secondary circuit branches, assuring stability of the controlled pressure and even changing the flow that runs through the valve.
- It can be assembled quickly under ISO 4401-05 directional solenoid valves without use of pipes.
- It is supplied with a hex socket adjustment screw, locking nut and maximum adjustment travel limiting device.
- It is available in four different pressure adjustment ranges, up to 320 bar.

HYDRAULIC SYMBOLS

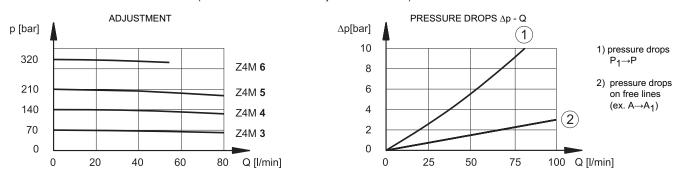


62 300/118 ED 1/2

1 - IDENTIFICATION CODE



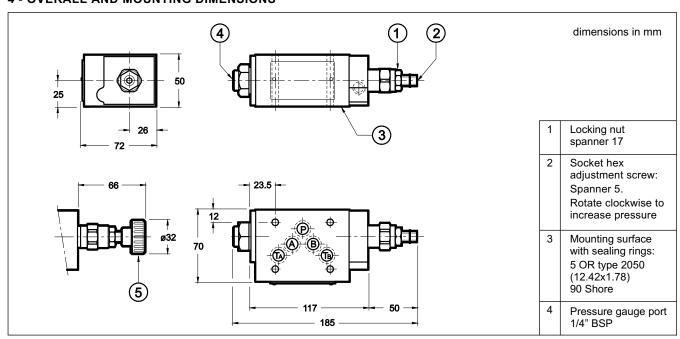
2 - CHARACTERISTIC CURVES (values obtained with viscosity of 36 cSt at 50°C)



3 - HYDRAULIC FLUIDS

Use mineral oil-based hydraulic fluids HL or HM type, according to ISO 6743-4. For these fluids, use NBR seals. For fluids HFDR type (phosphate esters) use FPM seals (code V). For the use of other kinds of fluid such as HFA, HFB, HFC, please consult our technical department. Using fluids at temperatures higher than 80 °C causes a faster degradation of the fluid and of the seals characteristics. The fluid must be preserved in its physical and chemical characteristics.

4 - OVERALL AND MOUNTING DIMENSIONS





DUPLOMATIC MS S.p.A.

via M. Re Depaolini 24 • 20015 PARABIAGO (MI) • ITALY tel. +39 0331.895.111 • www.duplomatic.com • e-mail: sales.exp@duplomatic.com